



— Dover II —

Make comfort your tradition.

Recline in complete comfort with the Dover sofa range. This traditional recliner sofa features your choice of fixed or inclining motion, detailed stitching, slimline soft pillow arms, lumbar and head rest support.

Crafted with care, constructed with quality timbers and foams, the Dover is sure to stand the test of time and comes with the Plush 10 Year Peace of Mind Warranty®.







Modular Armchair Recliner









Electric USB port Leather Fak

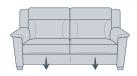
- ✓ Made exclusively for Plush to our Australian design teams specifications
- ✓ Free 10 Year Peace of Mind Warranty®
- ✓ Extensive choice of luxurious 100% genuine cowhide leathers and premium fabrics
- ✓ Available in a wide variety of configurations to customise to your personal specifications
- Made specifically to your order. Home delivery available including installation

DOVER II STANDARD AND INCLINER SOFA OPTIONS:



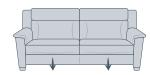
3 Seater (Fixed or Electric Motion)

Length: 214cm Depth: 95cm Height: 99cm



2.5 Seater Small (Fixed or Electric Motion)

Length: 184cm Depth: 95cm Height: 99cm



2.5 Seater (Fixed or Electric Motion)

Length: 200cm Depth: 95cm Height: 99cm



2 Seater (Fixed or Electric Motion)

Length: 156cm Depth: 95cm Height: 99cm



2.5 Seater (with Sofabed) **Length:** 197cm

Depth: 99cm / 229cm

Height: 99cm



Recliner Chair

(Fixed or Electric Motion)

Length: 96cm Depth: 95cm Height: 99cm

Special Features:

• USB port located on incliner button

Please Note:

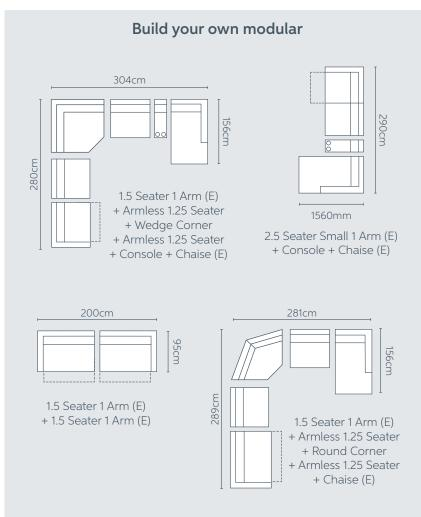
- Sofabed features a Memory Foam Mattress
- Measurement of Sofabed when extended: 229cm (Depth from back of sofa to the end of the bed)
- The suggested weight capacity per mechanism is approximately 120kg
- Please note that Plush sofabeds are designed for short-term/occasional use only

Visit our website now to view full range of covers available:

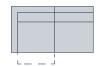
plush.com.au

Please note that all dimensions stated above are to be used as a guide only. Minor variances in dimensions may occur, subject to the manufacturer. Please see a staff member for more information. This design remains the intellectual property of Plush. Improvements or changes to this design, manufacturing techniques or dimensions may occur without notice. Please confirm details with your local Plush store before ordering. *10 Year Peace of Mind Warranty® covers frame, leather or fabric cover, springs, foam, webbing and stitching for a period of ten years as per a pro rata schedule. Conditions and limitations apply, see in-store for details. © Plush 2023





DOVER II MODULAR SOFA OPTIONS:



2.5 Seater Small 1 Arm (Electric Motion)

Length: 166cm Depth: 95cm Height: 99cm



Armless 1.25 Seater (Standard or Electric Motion)

Length: 73cm Depth: 95cm Height: 99cm



Wedge Corner

Length: 107cm Depth: 107cm Height: 99cm



2 Seater 1 Arm (2 Electric Motions)

Length: 136cm Depth: 95cm Height: 99cm



Armless 1.25 Seater

Length: 73cm Depth: 95cm Height: 99cm



Chaise (Electric Motion)

Length: 92cm Depth: 156cm Height: 99cm



2 Seater 1 Arm (1 Electric Motion)

Length: 136cm Depth: 95cm Height: 99cm



Armless 1 Seater (Electric Motion)

Length: 60cm Depth: 95cm Height: 99cm



1.5 Seater 1 Arm (Electric Motion)

Length: 100cm **Depth:** 95cm **Height:** 99cm



Console

Length: 32cm Depth: 95cm Height: 99cm



1.25 Seater 1 Arm (Electric Motion)

Length: 92cm Depth: 95cm Height: 99cm



Round Corner

Length: 116cm Depth: 116cm Height: 99cm

Special Features:

• USB port located on incliner button

Please Note:

- The suggested weight capacity per mechanism is approximately 120kg
- Console cup holders available in black or silver

Visit our website now to view full range of covers available: